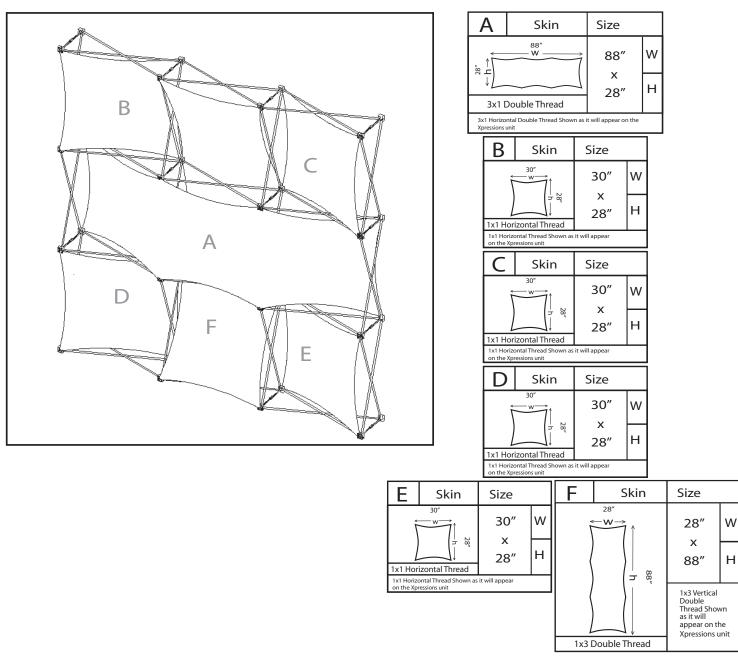
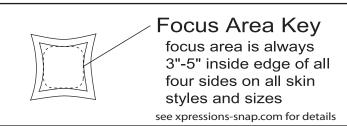

xpressions^{SNAP!}

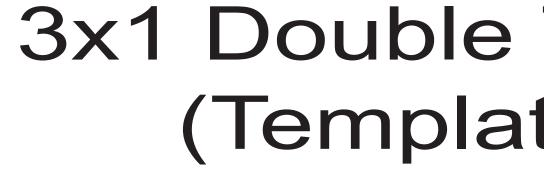


It is recommended that all text and borders be 2" from the finish size




^{©2004/}Patent Pending






3x1 Double Thread 88" x 28" (Template at full size) Indicates 1.5" bleed Indicates edge of skin Indicates 3" focus area











Indicates 1.5" bleed






Indicates 1.5" bleed






Indicates 1.5" bleed





Indicates 1.5" bleed



1x3 Double Thread 28" x 88" (Template at full size)



Indicates 1.5" bleed Indicates edge of skin Indicates 3" focus area NOTE: ALL SET UP INSTRUCTIONS APPLY TO THE 4X3 US SKIN SIZES AS WELL



• File Setup •

FOR GENERAL FILE SETUP CONSULT THE FULL FILE PREP GUIDELINE AT: http://xpressions-snap.com/guidelines.htm

For all XSnap skins we require 1.5" of bleed OVERALL (.75" on all sides). If bleed is not provided to us we will do our best to add/clone your artwork when applicable. If not, we will need to bleed out your image to ensure we have enough for print/finishing. See example below:

Artwork provided w/out bleed



Image bled out for print size



Finished Size



X-Factor

Due to the nature of the Xpressions® graphics, we recommend keeping all artwork elements you do not want distorted (ie text, logos, or faces) 3-5" in on all sides. Examples below:

5" in - least amount of distortion



3" in - distortion becomes more apparent

ORTION DISTORTION DISTORTION

1" in - distortion very noticeable



PLEASE NOTE IF DISTORTION IS INTENDED AS PART OF DESIGN